

INSTRUCTION MANUAL FOR UNDERWATER OPERATION

FOR HYDRAULIC HAMMER

MODELS: PH06 PH07 PH1 PH2

PH3 PH4 GH06 GH07

GH1 GH2 GH3 GH4

GH6 E202 E203 E204

E205 E207

"Use Genuine NPK Parts"



7550 Independence Drive Walton Hills, OH 44146-5541 Phone (440) 232-7900 Fax (440) 232-6294

SAFETY



Safety notices in NPK Instruction Manuals follow ISO and ANSI standards for safety warnings:



DANGER (red) notices indicate an imminently hazardous situation which, if not avoided, will result in death or serious injury.



WARNING (orange) notices indicate a potentially hazardous situation which, if not avoided, **could result in death or serious injury.**



CAUTION (yellow) notices indicate a potentially hazardous situation, which, if not avoided, **may result in minor or moderate injury.**



ATTENTION (blue) notices in NPK Instruction Manuals are an NPK standard to alert the reader to situations which, if not avoided, **could result in equipment damage.**

WARNING and BASIC OPERATING INSTRUCTIONS decals are included with each NPK hammer and installation kit. Decals must be installed in the cab, visible to the operator while operating the hammer.

STAY CLEAR, PRESSURE VESSEL, GAS PRESSURE and TOOL SHARPENING decals are installed on all NPK hammer models. Keep them clean and visible. NPK will provide decals free of charge as needed.

A WARNING

- Operator and Service personnel must read and understand the NPK INSTRUCTION MANUAL to prevent serious or fatal injury.
- 2. FLYING DEBRIS CAN CÁUSE SERIOUS OR FATAL INJURY.
 - Keep personnel and bystanders clear of the hammer while in operation.
 - Do not operate HAMMER without an impactresistant guard between the HAMMER and operator. NPK recommends LEXAN® or equiva
 - operator. NPK recommends LEXAN® or equivalent material, or steel mesh. Some carrier manufacturers offer demolition guards for their machine. Check with the carrier manufacturer for availability. If not available, please call NPK.
- 3. Do not hardface or sharpen the tool point with a cutting torch. Excessive heat from torching or welding can cause embrittlement, breakage, and flying pieces. Resharpen by milling or grinding only, using sufficient coolant.



SAFETY

A CAUTION

- Fully extend the tool while charging the HAMMER with nitrogen gas. Be sure that the retaining pin is installed. STAY CLEAR OF TOOL POINT WHILE CHARGING.
- 5. Do not disassemble a HAMMER before discharging the hammer gas precharge.
- 6. **USE NITROGEN GAS ONLY!** Store and handle nitrogen tanks per OSHA regulations.
- 7. Avoid high pressure fluids. Escaping fluid under pressure can penetrate the skin causing serious injury. Relieve pressure before disconnecting hydraulic or other lines.
- 8. Operate HAMMER from operator's seat only.
- 9. Match HAMMER size to carrier according to NPK recommendations. The carrier must be stable during hammer operation and during transport.
- 10. Do not make any alterations to the TOOL without authorization from NPK Engineering.
- 11. Use proper lifting equipment and tools when handling or servicing the HAMMER.
- 12. Wear ear protection if conditions warrant. Consult OSHA regulations.
- 13. Wear safety glasses at all times. Beware of flying debris.
- 14. If modifications are to be made, do not alter the HAMMER without authorization from NPK Engineering!
- 15. Use only genuine NPK replacement parts. NPK specifically disclaims any responsibility for any damage or injury that results from the use of any tool or parts not sold or approved by NPK.

For further safety information, consult the AEM Hydraulic Mounted Breakers Safety Manual, AEM form MB-140 (NPK P/N H050-9600), which is furnished with every NPK hammer. To request an additional copy, please contact NPK at 440-232-7900 or on our website *www.npkce.com*.



CONTENTS

SAFETY	1
OPERATING PRINCIPLE	
AIR SUPPLY	6
NPK UNDERWATER KIT LISTING	7
HAMMER CONNECTION PORT	8
PH06, PH07, PH1, PH2, PH3, PH4	8
GH06, GH07, GH1, GH2, GH3	
GH4 and GH6	10
E202 – E207	11
UNDERWATER RETAINING PIN REPLACEMENT	12
HAMMER OPERATION	13
CARE AFTER USE	14
WARRANTY STATEMENTS	15

FORWARD

The NPK HYDRAULIC HAMMER is a rugged boom mounted demolition tool that can be operated underwater by making certain modifications and following the procedures in this manual.

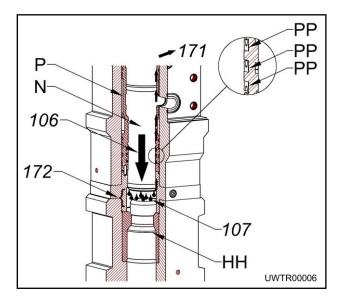
Read and understand the SAFETY INFORMATION and operating instructions in the NPK OPERATORS MANUAL before operating the hammer. If there are any questions, call the NPK Service Department at 440-232-7900.

OPERATING PRINCIPLE

Although the hydraulic oil section of the hydraulic hammer is sealed completely, water can enter into the area where the piston (N) impacts the tool (HH) when the hammer is used underwater.

The hammer must be modified for underwater operation. If not, water (107) trapped in the striking chamber (172) will be forced against the piston seals (PP) as the piston strokes (106) down to impact the tool. The water pressure is extremely high and greater than the seals can withstand. The seals are distorted out of their grooves. This causes the piston to be forced against the sleeve (P). This, in turn, can damage the piston and both sleeves. The water forced past the seals enters the carrier hydraulic system (171) and can damage pumps and other components.

To keep water from entering the striking chamber of the hammer when submersed, the hammer must be supplied with compressed air, see the following pages for air compressor size and connections required).



AIR SUPPLY

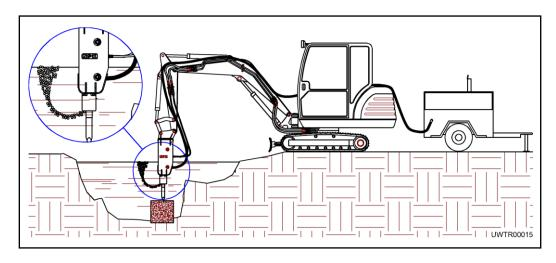
Air compressor

The air compressor capacity varies with the hammer size:

HAMMER	COMPRESSOR	
MODEL	CAPACITY	
PH06	5 CFM (minimum)	
PH07		
GH06		
GH07		
PH1	10 CFM (minimum)	
GH1		
E202		
PH2	15 CFM (minimum)	
GH2		
E203		
PH3	20 CFM (minimum)	
GH3		
E204		
PH4	30 CFM (minimum)	
GH4		
GH6		
E205		
E207		

Air pressure

The air pressure setting is dependent on the working depth of the hammer. The air line will require a pressure regulator to reduce the pressure. See the operating section of this manual for pressure setting procedure.



NPK UNDERWATER KIT LISTING

HAMMER MODELS	NPK KIT PART NUMBER
PH1	PH1-9500
PH2	PH2-9525
PH3	PH3-9500
PH4	PH4-9500
GH3	GH3-9500
GH4	GH4-8050
GH6	GH6-8050
E202	E2020-8050
E203	E2030-8050
E204	E2040-8050
E205	E2050-8050
E207	E2070-8055

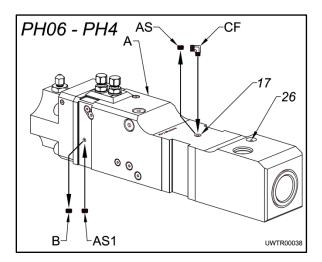
If kit is not listed above, please contact NPK at 440-232-7900.

PH06, PH07, PH1, PH2, PH3, PH4

The underwater connection port (17) is located on the top side of the main body (A).

1. Remove the pipe plug (AS) from the underwater port and install a heavy duty adapter elbow (CF) to connect to the air hose fitting.

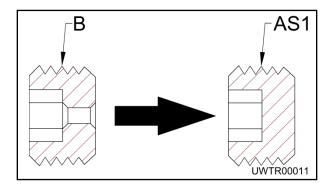




PH SERIES

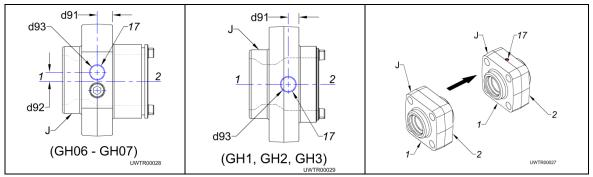
DO NOT install the air connection into the port (26) on the top side of the main body. This port is used for autolube. Using the autolube port for underwater operation can result in damage to the hammer.

 Remove the drain plug (B) from the hammer body (located on the left side of the hammer body (see above) and replace with solid 1/8" NPT plug, 22001010 (AS1).



GH06, GH07, GH1, GH2, GH3

For the GH06, GH07, GH1, GH2 and GH3 hammers, the underwater port (17) must be machined into the impact ring (J). A 37/64 tap drill and a 3/8-19 npt tap must be used at underwater connection port (17). See illustrations and chart (below) for port locations and size.

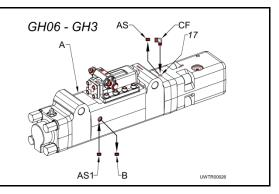


1 = TOOL END OF HAMMER 2 = GAS END OF HAMMER

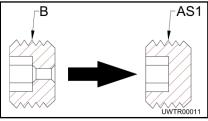
HAMMER MODEL	d91	d92	d93
GH06	16.5 mm	15 mm	
GH07	16.5 mm	15 mm	DRILL 15 mm dia. (19/32") to center
GH1	25 mm	ı	TAP (3/8" – 19 NPT)
GH2	20 mm	-	CHAMFER 1.5 mm x 45°
GH3	16 mm	-	

▲WARNING

1. Install a heavy duty adapter elbow (CF) into the previously machined underwater connection port (17) to connect to the air hose fitting.



2. Remove the drain plug (B) from the hammer body (A) (located on the left side of the hammer body (see above) and replace with solid ¼" NPT plug, K023-6660 (AS1).

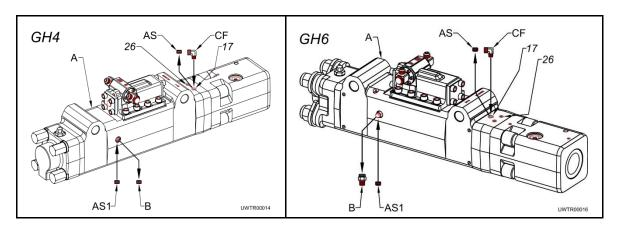


GH4 and GH6

The underwater connection port (17) is located on the left side of the impact spacer.

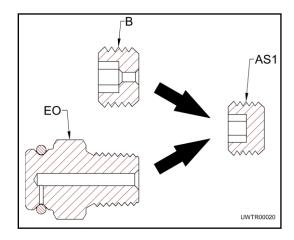
1. Remove the pipe plug (AS) from the port and install a heavy duty adapter elbow (CF) to connect to the air hose fitting.





DO NOT install the air connection into the port (26) on the right side of the impact spacer. This port is a grease connection port used for autolube (26). Using the autolube port for underwater operation can result in damage to the hammer.

2. Remove the drain plug (B) from the hammer body (A) (located on the left side of the hammer body (see above) and replace with solid 1/4" NPT plug, K023-6660 (AS1).

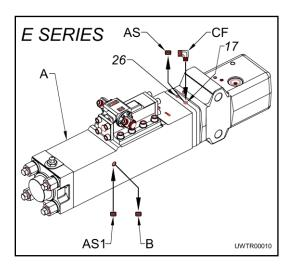


E202 - E207

The underwater connection port (17) is located on the left side of the impact spacer.

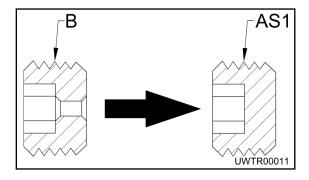
1. Remove the pipe plug (AS) from the port and install a heavy duty adapter elbow (CF) to connect to the air hose fitting.





DO NOT install the air connection into the port (26) on the right side of the impact spacer. This port is a grease connection port used for autolube. Using the autolube port for underwater operation can result in damage to the hammer.

 Remove the drain plug (B) from the hammer body (A) (located on the left side of the hammer body (see above) and replace with solid ¼" NPT plug, K023-6660 (AS1).

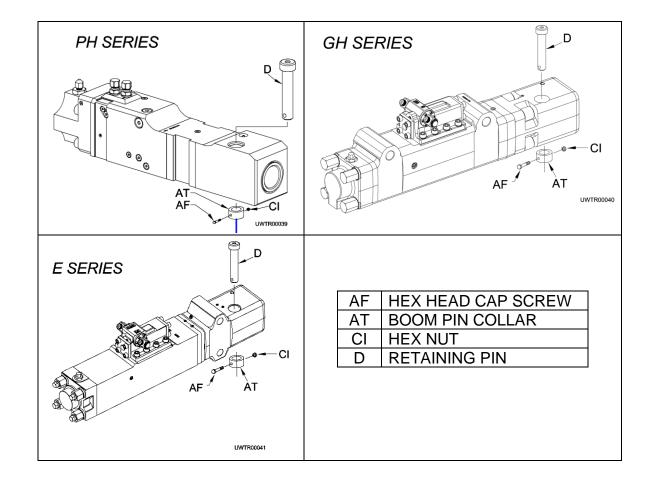


UNDERWATER RETAINING PIN REPLACEMENT

For the underwater application, the retaining pin and ring must be replaced. Failure to do this will possibly cause the retaining pin to fall out along with the tool.

- 1. Remove the existing retaining pin and ring.
- 2. Install the new retaining pin (D), boom pin collar (AT), hex head cap screw (AF), and nut (CI).

NOTE: Please contact NPK for updated underwater retaining pin kit part number.



HAMMER OPERATION

Precautions

When used in water, any hammer is subjected to much more severe conditions than when used on land. Therefore, the hammer must be handled more carefully.

- 1) Never operate the hammer without air supply.
- 2) Never start to operate the hammer before the compressor tank pressure reaches 85 PSI.
- 3) If the air supply is stopped during operation, stop operation immediately and determine the cause.
- 4) If the carrier is on board a barge, the tool is more liable to break because the force of the carrier and the sway of the barge from wave action will act together on the tool.
- 5) Grease is blown off by supplied air. Grease the hammer generously and more often than when used on land. If the unit is equipped with an autolube, it is still recommended that the hammer is greased manually every hour.

Before start up

Grease the hammer per the instructions in NPK Hydraulic Hammer SERVICE MANUAL.

Setting the air pressure

- 1) Start the compressor to supply air to the hammer before it is submerged in the water.
- 2) Extend the carrier boom down to the maximum working depth used on the job site and keep the hammer submerged in the water. Bubbles will be generated from the tool area due to air supply.
- 3) While maintaining the above condition, reduce the air pressure gradually with the pressure regulator, and set the supplied air pressure at the minimum level required to produce bubbles.

A CAUTION

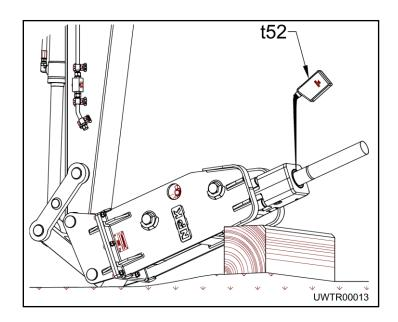
- 1) Reduce the pressure of the compressed air with the regulator as instructed above.
 - Do not supply unregulated high pressure compressed air (85 PSI) from the compressor directly to the hammer. Excessive air pressure may be forced into the hammer through the sealed area.
- A compressor with higher capacity than shown in the table can be used, but be sure to control the pressure as described above because the volume of compressed air supplied is greater.

CARE AFTER USE

Because the hammer is used in water, it is susceptible to rust and corrosion. Use due care when draining water.

When the hammer is used every day:

- a) Operate the hammer out of the water for several minutes, while supplying air, to drain water completely.
- b) If it is difficult to operate the hammer out of water, run the engine at low RPM and idle the hammer 5 to 6 times while maintaining air supply.



When the hammer is not used for a long period of time (longer than 30 days):

- a) After completing the procedures described above, position the hammer as illustrated and discharge the nitrogen gas inside the head cap completely, using the NPK Charge Adapter.
- b) While keeping the charge valve in an OPEN state, run the engine at a low speed and actuate the hammer foot switch for 2 to 3 seconds.
- c) Remove the Charge Adapter.
- d) Pour approximately one quart of oil (t52) into the lower end of the Tool Holder.
- e) Cover the tool end of the hammer to prevent water or moisture entering the Tool Holder.



3 YEAR LIMITED WARRANTY

PH06, PH07, PH1, PH2, PH3, PH4 HYDRAULIC HAMMER

NPK genuine parts (including tool bits) must be used in the hammer for the complete term of the warranty. The use of non-NPK parts will void this warranty in its entirety. This warranty is Non-Transferable.

WARRANTY COVERAGE (Year 1):

NPK CONSTRUCTION EQUIPMENT, INC. ("NPK") warrants that new PH06, PH07, PH1, PH2, PH3, and PH4 Hydraulic Hammers sold by NPK will be free from defects in material and workmanship for a period of twelve (12) months, starting from the date of delivery to the first user. This warranty covers parts and labor subject to the terms hereof.

WARRANTY COVERAGE (Year 2):

For a period of twelve (12) months beginning after the expiration of the first year of coverage, the NPK warranty covers the main body, gas head, valve, piston, and sleeves. No other parts are warranted, and labor associated with warranty service is not covered.

WARRANTY COVERAGE (Year 3):

For a period of twelve (12) months beginning after the expiration of second year of coverage, the NPK warranty covers the main body, gas head, and valve. No other parts are warranted, and labor associated with warranty service is not covered.

THIS WARRANTY DOES NOT APPLY TO:

DEMOLITION TOOLS and ACCESSORY TOOLS, HYDRAULIC and MOUNTING INSTALLATION KIT PARTS, HOSES, or REPLACEMENT PARTS, which are covered by other warranties.

NPK RESPONSIBILITY

NPK will, at its option, either repair or replace, with a new or reconditioned part, any warranted part that fails by reason of defective material or workmanship. Such repair or replacement must be performed at the place of business of an authorized NPK Dealer. NPK's warranty covers costs of warranted parts and up to 75% of the authorized dealer's hourly shop rate for labor. Note: parts replaced under warranty become the property of NPK. NOTE: NPK's warranty does not cover any labor for any repair past the initial 12-month coverage period.

USER RESPONSIBILITY

- Application for warranty service must be made within 30 days of discovery of a defect covered by this warranty.
- Photos must accompany all warranty claims. These photos can be prints or digital (preferred).
- The installer, user, and operator of the covered equipment is responsible for reading, understanding, and complying with NPK's written INSTAL-LATION, OPERATOR, and SERVICE INSTRUCTIONS.
- The purchaser is responsible for:
 - Registering the NPK product with NPK at the time of installation.
 - All costs associated with transporting the NPK product, or equipment to which the NPK product is installed, to an authorized NPK Dealer or other authorized location. NPK is not responsible for any expense incurred in field repair.
 - Supplying a hydraulic oil sample from the carrier machine upon request by NPK.
- THÉ USER IS RESPONSIBLE FOR USING THIS PRODUCT IN A SAFE AND LAWFUL MANNER IN COMPLIANCE WITH APPLICABLE OSHA REGLI ATIONS

THESE WARRANTIES DO NOT COVER DEFECTS OR FAILURES RESULTING FROM:

- Normal wear and tear
- · Misuse, abuse, alteration, or improper installation.
- Maintenance, repair, or storage which NPK judges improper.
- Failure to perform daily visual inspections as specified in the NPK manuals.
- Lack of lubrication, improper installation, poor maintenance, or improper operation.
- Exceeding the tool and/or tool bushing wear limit.
- Underwater operation without the NPK Underwater Kit installed on the hammer and supplying air to the hammer per the NPK Underwater Instruction Manual.

- · Operation after discovery of defective or worn parts.
- Unreasonable delay in making a repair after being notified of a potential product problem.
- Two work-shift per day hammer operation.
- Steel mill operation.

NPK's WARRANTY SPECIFICALLY EXCLUDES:

- Repairs performed by anyone other than an authorized NPK Dealer.
 Use of parts not sold by NPK. THE USE OF "WILL FIT" PARTS WILL
- Use of parts not sold by NPK. THE USE OF "WILL FIT" PARTS WILL VOID ALL NPK WARRANTIES.
- All wear items (e.g., retaining pin, tool bushing, fasteners, and seals).
- Labor hours deemed excessive by NPK.
- Shipping charges in excess of those that are usual and customary. (Air freight, unless pre-approved, is not covered.)
- Duties, brokerage fees, and local taxes.
- Shop supplies and oil.

*WARRANTY REPAIRS DO NOT EXTEND THE STANDARD WARRANTY PERIOD.

LIMITATIONS AND EXCLUSIONS

Violation of any federal, provincial, state, or local laws, ordinances, rules or regulations, or removal or alteration of product serial numbers, will void NPK's warranties.

This warranty sets forth NPK's only obligations with respect to any claims of failure, defects, or deficiencies in products sold by NPK. NPK MAKES NO OTHER WARRANTIES OR REPRESENTATIONS WHATSOEVER, EXPRESS OR IMPLIED, OF THE QUALITY, PERFORMANCE, DURABILITY, MATERIALS, WORKMANSHIP, SUITABILITY, CONDITION, DESIGN, OR UTILITY OF PRODUCTS SOLD BY NPK, INCLUDING, WITHOUT LIMITATION, IMPLIED WARRANTIES OF MERCHANTABILITY AND FITNESS FOR A PARTICULAR PURPOSE, ALL SUCH OTHER WARRANTIES AND REPRESENTATIONS BEING HEREBY EXPRESSLY DISCLAIMED. NPK SHALL NOT BE LIABLE FOR SPECIAL, INCIDENTAL, OR CONSEQUENTIAL DAMAGES, INCLUDING, WITHOUT LIMITATION, COSTS, LOSSES OR LIABILITIES ON ACCOUNT OF DELAY OR DOWNTIME.

No person is authorized to grant any other warranties or to assume any other liability on NPK's behalf unless made or assumed in writing by an officer of NPK.

NPK CONSTRUCTION EQUIPMENT, INC., WALTON HILLS, OHIO, U.S.A. www.npkce.com

May 2023



3 YEAR LIMITED WARRANTY

GH-SERIES HYDRAULIC HAMMER

NPK genuine parts (including tool bits) must be used in the hammer for the complete term of the warranty. The use of non-NPK parts will void this warranty in its entirety. This warranty is Non-Transferable.

WARRANTY COVERAGE (Year 1):

NPK CONSTRUCTION EQUIPMENT, INC. ("NPK") warrants that new GH-Series Hydraulic Hammers sold by NPK will be free from defects in material and workmanship for a period of twelve (12) months, starting from the date of delivery to the first user. This warranty covers parts and labor subject to the terms hereof and will cover service items for a period of six months, (e.g., all seals, o-rings, rubber mounts, and tie rods.)

WARRANTY COVERAGE (Year 2):

For a period of twelve (12) months beginning after the expiration of the first year of coverage, the NPK warranty covers the main body, tool holder, gas head, valve case, piston, and sleeves. No other parts are warranted, and labor associated with warranty service is not covered.

WARRANTY COVERAGE (Year 3):

For a period of twelve (12) months beginning after the expiration of second year of coverage, the NPK warranty covers the main body, tool holder, gas head, and valve case. No other parts are warranted, and labor associated with warranty service is not covered.

THIS WARRANTY DOES NOT APPLY TO:

DEMOLITION TOOLS and ACCESSORY TOOLS, HYDRAULIC and MOUNTING INSTALLATION KIT PARTS, HOSES, or REPLACEMENT PARTS, which are covered by other warranties.

NPK RESPONSIBILITY

NPK will, at its option, either repair or replace, with a new or reconditioned part, any warranted part that fails by reason of defective material or workmanship. Such repair or replacement must be performed at the place of business of an authorized NPK Dealer. NPK's warranty covers costs of warranted parts and up to 75% of the authorized dealer's hourly shop rate for labor. Note: parts replaced under warranty become the property of NPK.

NOTE: NPK's warranty does not cover any labor for any repair past the initial 12-month coverage period.

USER RESPONSIBILITY

- Application for warranty service must be made within 30 days of discovery of a defect covered by this warranty.
- Photos must accompany all warranty claims. These photos can be prints or digital (preferred).
- The installer, user, and operator of the covered equipment is responsible for reading, understanding, and complying with NPK's written INSTAL-LATION, OPERATOR, and SERVICE INSTRUCTIONS.
- The purchaser is responsible for:
- Registering the NPK product with NPK at the time of installation.
- All costs associated with transporting the NPK product, or equipment to which the NPK product is installed, to an authorized NPK Dealer or other authorized location. NPK is not responsible for any expense incurred in field repair
- Supplying a hydraulic oil sample from the carrier machine upon request by NPK.
- THE USER IS RESPONSIBLE FOR USING THIS PRODUCT IN A SAFE AND LAWFUL MANNER IN COMPLIANCE WITH APPLICABLE OSHA REGULATIONS.

THESE WARRANTIES DO NOT COVER DEFECTS OR FAILURES RESULTING FROM:

- Normal wear and tear
- Misuse abuse alteration or improper installation.
- Maintenance, repair, or storage which NPK judges improper.
- Failure to perform daily visual inspections as specified in the NPK manuals.
- Lack of lubrication, improper installation, poor maintenance, or improper operation.
- Exceeding the tool and/or tool bushing wear limit.
 Underwater operation without the NPK Underwater Kit installed on the
- Inderwater operation without the NPK Underwater Nt installed on the hammer and supplying air to the hammer per the NPK Underwater Instruction Manual.

- · Operation after discovery of defective or worn parts
- Unreasonable delay in making a repair after being notified of a potential product problem.
- Two work-shift per day hammer operation.
 Steel mill operation.

NPK's WARRANTY SPECIFICALLY EXCLUDES:

- Repairs performed by anyone other than an authorized NPK Dealer.
 Use of parts not sold by NPK. THE USE OF "WILL FIT" PARTS WILL VOID ALL NPK WARRANTIES.
- All wear items (e.g., retaining pin, tool bushings, and fasteners).
- Labor hours deemed excessive by NPK.
- Shipping charges in excess of those that are usual and customary. (Air freight, unless pre-approved, is not covered.)
- Duties, brokerage fees, and local taxes.
- Shop supplies and oil.

*WARRANTY REPAIRS DO NOT EXTEND THE STANDARD WARRANTY PERIOD.

LIMITATIONS AND EXCLUSIONS

Violation of any federal, provincial, state, or local laws, ordinances, rules or regulations, or removal or alteration of product serial numbers, will void NPK's warranties.

This warranty sets forth NPK's only obligations with respect to any claims of failure, defects, or deficiencies in products sold by NPK. NPK MAKES NO OTHER WARRANTIES OR REPRESENTATIONS WHATSOEVER, EXPRESS OR IMPLIED, OF THE QUALITY, PERFORMANCE, DURABILITY, MATERIALS, WORKMANSHIP, SUITABILITY, CONDITION, DESIGN, OR UTILITY OF PRODUCTS SOLD BY NPK, INCLUDING, WITHOUT LIMITATION, IMPLIED WARRANTIES OF MERCHANTABILITY AND FITNESS FOR A PARTICULAR PURPOSE, ALL SUCH OTHER WARRANTIES AND REPRESENTATIONS BEING HEREBY EXPRESSLY DISCLAIMED. NPK SHALL NOT BE LIABLE FOR SPECIAL, INCIDENTAL, OR CONSEQUENTIAL DAMAGES, INCLUDING, WITHOUT LIMITATION, COSTS, LOSSES OR LIABILITIES ON ACCOUNT OF DELAY OR DOWNTIME.

No person is authorized to grant any other warranties or to assume any other liability on NPK's behalf unless made or assumed in writing by an officer of NPK.

NPK CONSTRUCTION EQUIPMENT, INC., WALTON HILLS, OHIO, U.S.A. www.npkce.com

May 2023

APPLICATION FOR WARRANTY MUST BE MADE WITHIN 30 WORKING DAYS OF FAILURE / REPAIR.

"Use Genuine NPK Parts" NPK WARRANTY

STANDARD DEMOLITION AND ACCESSORY TOOLS

STANDARD DEMOLITION and ACCESSORY TOOLS WARRANTY (30 days) NPK CONSTRUCTION EQUIPMENT, INC. ("NPK") warrants that new Standard Demolition Tools, and other Standard Accessory Tools sold by NPK will be free from defects in material or workmanship for a period of thirty (30) days, starting from the date of installation. NPK reserves the full right to determine if, and to what extent, warranty adjustments may be made for breakage of the demolition or other accessory tools. NPK Tool Warranty does not cover labor or travel expenses.


THIS WARRANTY DOES NOT APPLY TO:

Custom or special application tools which are excluded from warranty.

NPK RESPONSIBILITY

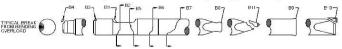
NPK will, at its option, replace with a new or reconditioned tool, any warranted tool that fails by reason of defective material or workmanship, free of charge delivered at a place of business of an NPK Dealer. Tool breakage is specifically covered ONLY for straight across breakage as shown at locations A1. -A1

For warranted tool failures, a prorated credit, up to 80% maximum, will be issued for tools with tip wear greater than 50 mm on chisel and moil points, or 30 mm on blunt end tools. Note: Parts replaced under warranty become the property of NPK.



USER RESPONSIBILITY

- Photos and all numbers from retaining pin slot must accompany all warranties submitted to NPK. These photos can be 35 mm,
- The installer, user, operator, repairer, assumes responsibility to read, understand and comply with NPK's written INSTALLATION. OPERATOR and SERVICE INSTRUCTIONS.
- Any expense incurred by field repair
- Tool failures as shown at locations B (see NPK Operators Manual for correct operating procedures):



CAUSE OF FAILURE

B1 and B2 - repeated blank hammering

B2 - bending overload due to excessive wear of the tool bushings

B3 and B4 - corner loading due to excessive wear of the tool bushings

B5, B6 and B7 - bending overload from excessive prying or slant hammering

B8 and B9 - deformation from overheating by hammering in the same position for more than 30 seconds.

B10 and B11 - chipped, due to wrong application, or overheating by hammering in same position for over 30 seconds.

THESE WARRANTIES DO NOT COVER FAILURES RESULTING FROM:

- Installation, alteration, operation, maintenance, repair or storage which NPK judges improper
- Exceeding the tool and/or tool bushing wear limit.
- Unreasonable delay in making a repair after being notified of a potential product problem.

THESE WARRANTIES SPECIFICALLY EXCLUDE:

- Any tool which is altered, welded, hardfaced or resharp
- Replacement due to tip or shank wear.
- Installations not approved by NPK.
- Use of parts not sold by NPK. THE USE OF "WILL FIT" PARTS WILL VOID ALL NPK WARRANTIES.
- Parts shipping charges in excess of those which are usual and customary. (Air freight, unless pre-approved, will not be covered.)
- Duties, brokerage fees, and local taxes

WARRANTY REPAIRS DO NOT EXTEND THE STANDARD WARRANTY PERIOD.

Internet: www.npkce.com

LIMITATIONS AND EXCLUSIONS

Violation of any federal, provincial, state or local laws, ordinances, rules or regulations, or removal or alteration of product serial numbers void NPK's written product warranties.

Application for warranty must be made within 30 days of failure / re-

THIS PRODUCT MUST BE USED IN A SAFE AND LAWFUL MANNER IN COMPLIANCE WITH APPLICABLE OSHA REGULATIONS.

The written product warranties made by NPK set forth NPK's only obligations with respect to any claims of failure, defects or deficiencies in products sold by NPK. NPK MAKES NO OTHER WARRANTIES OR REPRESENTATIONS WHAT-SOEVER, EXPRESS OR IMPLIED, OF THE QUALITY, PERFORMANCE, DURABILITY, MATERIALS, WORKMANSHIP, SUITABILITY, CONDITION, DESIGN OR UTILITY OF PRODUCTS SOLD BY NPK, INCLUDING WITHOUT LIMITATION, IMPLIED WAR-RANTIES OF MERCHANTABILITY AND FITNESS, ALL SUCH OTHER WARRANTIES
AND REPRESENTATIONS BEING HEREBY EXPRESSLY EXCLUDED. NPK SHALL
NOT BE LIABLE FOR SPECIAL, INCIDENTAL OR CONSEQUENTIAL DAMAGES, INCLUDING WITHOUT LIMITATION, COSTS, LOSSES OR LIABILITIES ON ACCOUNT OF DELAY OR DOWNTIME.

DISCLAIMER REGARDING OTHER REPRESENTATIONS OR WARRANTIES

No person is authorized to grant any other warranties or to assume any other liability on NPK's behalf unless made or assumed in writing by an officer of NPK. No person is authorized to grant any warranties or to assume any liabilities on the seller's behalf unless made or assumed in writing by the seller As used in this warranty the term NPK means NPK CONSTRUCTION EQUIPMENT, INC., WALTON HILLS, OHIO, U.S.A

"Use Genuine NPK Parts"

6/08

NPK WARRANTY REPLACEMENT PARTS

APPLICATION FOR WARRANTY MUST BE MADE WITHIN 30 WORKING DAYS OF FAILURE / REPAIR.

REPLACEMENT PARTS WARRANTY (90 days)

NPK CONSTRUCTION EQUIPMENT, INC. ("NPK") warrants that new Replacement Parts sold by NPK will be free from defects in material or workmanship for a period of ninety (90) days, starting from the date of installation. NPK Replacement Parts Warranty **does not** cover labor or travel expenses. Note: Unexpired New Product Warranty has priority over Replacement Parts Warranty.

THIS WARRANTY DOES NOT APPLY TO:

- · Wear items such as upper and lower tool bushings, impact ring, retaining bars and pins.
- Tools (covered under separate Tool Warranty).

NPK RESPONSIBILITY

NPK will, at its option, repair or replace with a new or reconditioned part, any warranted part that fails by reason of defective material or workmanship, free of charge delivered at a place of business of an NPK Dealer. Note: Parts replaced under warranty become the property of NPK.

USER RESPONSIBILITY

- Photos must accompany all warranties submit ted to NPK. These photos can be 35mm, polaroid, or digital.
- The installer, user, operator, repairer, assumes responsibility to read, understand and comply with NPK's written INSTALLATION, OPERATOR and SERVICE INSTRUCTIONS.
- All labor costs.
- · Any expense incurred by field repair.
- Supplying a hydraulic oil sample from the carrier machine upon request by NPK.

THESE WARRANTIES DO NOT COVER FAILURES RESULTING FROM:

- Installation, alteration, operation, maintenance, repair or storage which NPK judges improper.
- Not performing DAILY VISUAL INSPECTIONS and/or RETIGHT-ENING of fasteners after initial 20 operating hours after repair.
- · Exceeding the tool and/or tool bushing wear limit.
- Underwater operation.
- Operation after discovery of defective or worn parts.
- Unreasonable delay in making a repair after being notified of a potential product problem.

THESE WARRANTIES SPECIFICALLY EXCLUDE:

- Installations not approved by NPK.
- · Replacement due to normal wear
- Use of parts not sold by NPK. THE USE OF "WILL FIT" PARTS WILL VOID ALL NPK WARRANTIES.
- Parts shipping charges in excess of those which are usual and customary. (Air freight, unless pre-approved, will not be covered.)
- Duties, brokerage fees, and local taxes.

WARRANTY REPAIRS DO NOT EXTEND THE STANDARD WARRANTY PERIOD.

LIMITATIONS AND EXCLUSIONS

Violation of any federal, provincial, state or local laws, ordinances, rules or regulations, or removal or alteration of product serial numbers void NPK's written product warranties. Application for warranty must be made within 30 days of failure / repair.

THIS PRODUCT MUST BE USED IN A SAFE AND LAWFUL MANNER IN COMPLIANCE WITH APPLICABLE OSHA REGULATIONS.

The written product warranties made by NPK set forth NPK's only obligations with respect to any claims of failure, defects or deficiencies in products sold by NPK. NPK MAKES NO OTHER WARRANTIES OR REPRESENTATIONS WHATSOEVER, EXPRESS OR IMPLIED, OF THE QUALITY, PERFORMANCE, DURABILITY, MATERIALS, WORKMANSHIP, SUITABILITY, CONDITION, DESIGN OR UTILITY OF PRODUCTS SOLD BY NPK, INCLUDING, WITHOUT LIMITATION, IMPLIED WARRANTIES OF MERCHANTABILITY AND FITNESS, ALL SUCH OTHER WARRANTIES AND REPRESENTATIONS BEING HEREBY EXPRESSLY EXCLUDED. NPK SHALL NOT BE LIABLE FOR SPECIAL, INCIDENTAL OR CONSEQUENTIAL DAMAGES, INCLUDING, WITHOUT LIMITATION, COSTS, LOSSES OR LIABILITIES ON ACCOUNT OF DELAY OR DOWNTIME.

DISCLAIMER REGARDING OTHER REPRESENTATIONS OR WARRANTIES

No person is authorized to grant any other warranties or to assume any other liability on NPK's behalf unless made or assumed in writing by an officer of NPK. No person is authorized to grant any warranties or to assume any liabilities on the seller's behalf unless made or assumed in writing by the seller.

Internet: www.npkce.com

As used in this warranty the term NPK means NPK CONSTRUCTION EQUIPMENT, INC., WALTON HILLS, OHIO, U.S.A.

"Use Genuine NPK Parts"

6/08



APPLICATION FOR WARRANTY MUST BE MADE WITHIN 30 WORKING DAYS OF FAILURE / REPAIR.

BASE WARRANTY (6 months)

NPK CONSTRUCTION EQUIPMENT, INC. ("NPK") warrants that new AUTOLUBE assemblies sold by NPK will be free from defects in material or workmanship for a period of six (6) months, starting from the date of delivery to the first user.

MAIN COMPONENT EXTENDED WARRANTY (12 months)

The MAIN COMPONENT EXTENDED WARRANTY cover's failure of the MOTOR and DRIVE ASSEMBLY, resulting from defects in material or workmanship in those parts under normal use and service for the period starting with the expiration of the BASE WARRANTY and ends twelve (12) months from the date of delivery to the first user. NPK MAIN COMPONENT EXTENDED WARRANTY does not cover labor, travel expenses or the replacement or repair of any other part damaged due to MOTOR or DRIVE ASSEMBLY failure or repair thereof.

THIS WARRANTY DOES NOT APPLY TO:

REPLACEMENT PARTS, which are covered by other NPK warranties, or hose assemblies and fittings which are not supplied by NPK.

NPK RESPONSIBILITY

NPK will, at its option, repair or replace with a new or reconditioned part, any warranted part that fails by reason of defective material or workmanship, free of charge delivered at a place of business of an NPK Dealer. Note: Parts replaced under warranty become the property of NPK.

During the six (6) month BASE WARRANTY period, NPK will pay the cost of labor at 75% of the posted shop rate that is necessary to install any repaired or replacement warranted part during normal working hours. Overtime rates and travel expenses will not be reimbursed.

USER RESPONSIBILITY

- Photos must accompany all warranties submitted to NPK. These photos can be 35mm, polaroid, or digital.
- The installer, user, operator, repairer, assumes responsibility to read, understand and comply with NPK's written INSTRUC-TION MANUAL
- Returning Warranty Registration to NPK at the time of installation.
- All costs associated with shipping the AUTOLUBE unit to an authorized NPK Dealer or other authorized location. NPK is not responsible for any expense incurred in field repair.

THESE WARRANTIES DO NOT COVER FAILURES RESULTING FROM:

- Installation, alteration, operation, maintenance, repair or storage which NPK judges improper.
- Operation after discovery of defective or worn parts
- Unreasonable delay in making a repair after being notified of a potential product problem.
- Use of grease containing abrasive compounds.
- Contamination.

THESE WARRANTIES SPECIFICALLY EXCLUDE:

- Installations not approved by NPK.
- Replacement due to normal wear
- Repairs by other than an authorized NPK Dealer
- Use of parts not sold by NPK. THE USE OF "WILL FIT" PARTS WILL VOID ALL NPK WARRANTIES.
- Labor charges that are deemed excessive by NPK.
- Parts shipping charges in excess of those which are usual and customary. (Air freight, unless pre-approved, will not be covered.)
- Duties, brokerage fees, and local taxes

WARRANTY REPAIRS DO NOT EXTEND THE STANDARD WARRANTY PERIOD.

LIMITATIONS AND EXCLUSIONS

Violation of any federal, provincial, state or local laws, ordinances, rules or regulations, or removal or alteration of product serial numbers void NPK's written product warranties. Application for warranty must be made within 30 days of failure / repair.

THIS PRODUCT MUST BE USED IN A SAFE AND LAWFUL MANNER IN COMPLIANCE WITH APPLICABLE OSHA REGULATIONS.

The written product warranties made by NPK set forth NPK's only obligations with respect to any claims of failure, defects or deficiencies in products sold by NPK. NPK MAKES NO OTHER WARRANTIES OR REPRESENTATIONS WHATSOEVER, EXPRESS OR IMPLIED, OF THE QUALITY, PERFORMANCE, DURABILITY, MATERIALS, WORKMANSHIP, SUITABILITY, CONDITION, DESIGN OR UTILITY OF PRODUCTS SOLD BY NPK, INCLUDING, WITHOUT LIMITATION, IMPLIED WARRANTIES OF MERCHANTABILITY AND FITNESS, ALL SUCH OTHER WARRANTIES AND REPRESENTATIONS BEING HEREBY EXPRESSLY EXCLUDED. NPK SHALL NOT BE LIABLE FOR SPECIAL, INCIDENTAL OR CONSEQUENTIAL DAMAGES, IN-CLUDING, WITHOUT LIMITATION, COSTS, LOSSES OR LIABILITIES ON ACCOUNT OF DELAY OR DOWNTIME.

DISCLAIMER REGARDING OTHER REPRESENTATIONS OR WARRANTIFS

No person is authorized to grant any other warranties or to assume any other liability on NPK's behalf unless made or assumed in writing by an officer of NPK. No person is authorized to grant any warranties or to assume any liabilities on the seller's behalf unless made or assumed in writing by the seller.

Internet: www.npkce.com

As used in this warranty the term NPK means NPK CONSTRUCTION EQUIPMENT, INC., WALTON HILLS, OHIO, U.S.A